

3270203

https://www.phoenixcontact.com/sg/products/3270203

Please be informed that the data shown in this PDF document is generated from our online catalog. Please find the complete data in the user documentation. Our general terms of use for downloads are valid.



Fuse modular terminal block, fuse type: Glass / ceramics / ..., fuse type: G / 5 x 20, nom. voltage: 24 V, nominal current: 6.3 A, connection method: Push-in connection, 1 level, Rated cross section: 1 mm², cross section: 0.2 mm²- 6 mm², mounting type: NS 35/7,5, NS 35/15, color: black

Your advantages

- · In addition to the testing option in the double function shaft, all terminal blocks provide an additional test pick-off
- The Push-in connection terminal blocks are characterized by the system features of the CLIPLINE complete system and by easy and tool-free wiring of conductors with ferrules or solid conductors
- The compact design and front connection enable wiring in a confined space

 br/>

Commercial data

Item number	3270203
Packing unit	50 pc
Minimum order quantity	50 pc
Note	Made to order (non-returnable)
Sales key	****
Product key	BE2234
Catalog page	Page 101 (C-1-2019)
GTIN	4055626045474
Weight per piece (including packing)	12.206 g
Weight per piece (excluding packing)	10.7 g
Customs tariff number	85369095
Country of origin	CN



3270203

https://www.phoenixcontact.com/sg/products/3270203

Technical data

Notes

General	The current is determined by the fuse used, the voltage by the selected LED. If the fuse is faulty, the downstream circuit will not be
	disconnected.

Product properties

Product type	Fuse terminal block
Number of connections	2
Number of rows	1
Potentials	1

Insulation characteristics

Overvoltage category	III
Degree of pollution	3

Electrical properties

Glass / ceramics /
4 kV
1.02 W
G / 5 x 20
12 V AC/DC 30 V AC/DC
0.31 mA 0.95 mA
max. 1.6 W (with single arrangement of the fuse terminal block in the event of overload)
max. 1.6 W (With interconnected arrangement of several fuse terminal blocks in the event of overload)
max. 4 W (with single arrangement of the fuse terminal block in the event of a short-circuit)
max. 2.5 W (With interconnected arrangement of several fuse terminal blocks in the event of a short-circuit)

Input data

LED voltage range	12 V AC/DC 30 V AC/DC
-------------------	-----------------------

Connection data

Connection in acc. with standard Conductor cross section rigid

Cross section AWG

Number of connections per level	2
Nominal cross section	4 mm²
1 level	
Stripping length	10 mm 12 mm

IEC 60947-7-3

0.2 mm² ... 6 mm²

24 ... 10 (converted acc. to IEC)

Feb 27	2025	3.10 AM	Page 2 (10)
1 60 21,	2020,	J. I J AIVI	1 496 2 (10)



3270203

https://www.phoenixcontact.com/sg/products/3270203

Conductor cross section flexible	0.2 mm² 4 mm²	
Conductor cross section, flexible [AWG]	24 12 (converted acc. to IEC)	
Conductor cross-section flexible (ferrule without plastic sleeve)	0.25 mm² 4 mm²	
Flexible conductor cross section (ferrule with plastic sleeve)	0.25 mm² 4 mm²	
2 conductors with the same cross section, flexible, with TWIN ferrule with plastic sleeve	0.5 mm ² 1 mm ²	
Nominal current	6.3 A	
Maximum load current	6.3 A (the current is determined by the fuse used)	
Nominal voltage	24 V	
Nominal cross section	1 mm²	
1 level Connection cross sections directly pluggable		
Conductor cross section rigid	0.5 mm² 6 mm²	
Conductor cross-section flexible (ferrule without plastic sleeve)	0.5 mm² 4 mm²	
Flexible conductor cross section (ferrule with plastic sleeve)	0.5 mm² 4 mm²	

Dimensions

Width	8.2 mm
End cover width	2.2 mm
Height	67.8 mm
Depth	35.3 mm
Depth on NS 35/7,5	42.8 mm
Depth on NS 35/15	50.3 mm

Material specifications

Color	black (RAL 9005)
Flammability rating according to UL 94	V0
Insulating material group	I
Insulating material	PA
Static insulating material application in cold	-60 °C
Temperature index of insulation material (DIN EN 60216-1 (VDE 0304-21))	130 °C
Relative insulation material temperature index (Elec., UL 746 B)	130 °C
Fire protection for rail vehicles (DIN EN 45545-2) R22	HL 1 - HL 3
Fire protection for rail vehicles (DIN EN 45545-2) R23	HL 1 - HL 3
Fire protection for rail vehicles (DIN EN 45545-2) R24	HL 1 - HL 3
Fire protection for rail vehicles (DIN EN 45545-2) R26	HL 1 - HL 3
Calorimetric heat release NFPA 130 (ASTM E 1354)	28 MJ/kg
Surface flammability NFPA 130 (ASTM E 162)	passed
Specific optical density of smoke NFPA 130 (ASTM E 662)	passed
Smoke gas toxicity NFPA 130 (SMP 800C)	passed

Mechanical properties

Open side panel Yes	Open side panel	
---------------------	-----------------	--



3270203

https://www.phoenixcontact.com/sg/products/3270203

Environmental and real-life conditions

Ambient conditions

Ambient temperature (operation)	-60 °C 110 °C (Operating temperature range incl. self-heating; for max. short-term operating temperature, see RTI Elec.)
Ambient temperature (storage/transport)	-25 °C 60 °C (for a short time, not exceeding 24 h, -60 °C to +70 °C)
Ambient temperature (assembly)	-5 °C 70 °C
Ambient temperature (actuation)	-5 °C 70 °C
Permissible humidity (operation)	20 % 90 %
Permissible humidity (storage/transport)	30 % 70 %

Standards and regulations

Connection in acc. with standard	IEC 60947-7-3

Mounting

Mounting type	NS 35/7,5
	NS 35/15

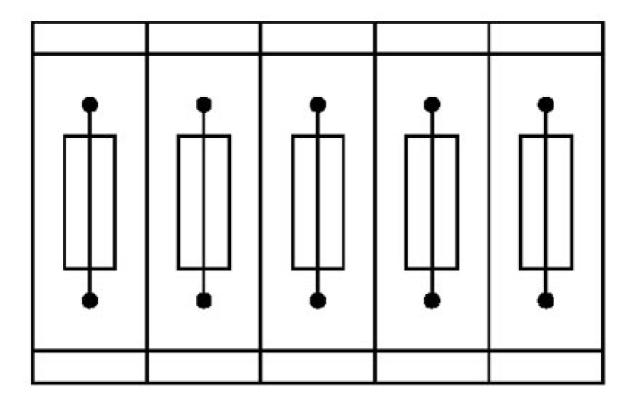


3270203

https://www.phoenixcontact.com/sg/products/3270203

Drawings

Application drawing



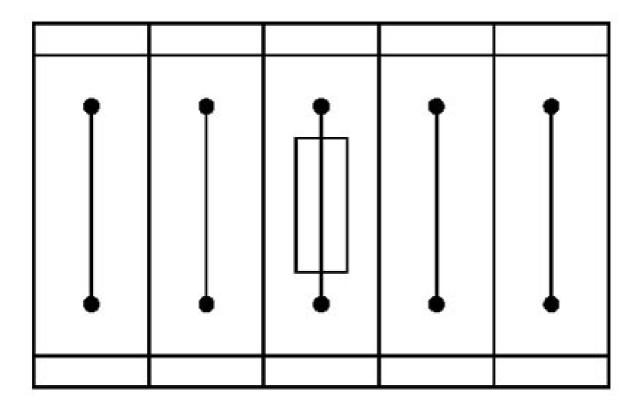
Fuse terminal blocks in interconnected arrangement, block consisting of 5 fuse terminal blocks



3270203

https://www.phoenixcontact.com/sg/products/3270203

Application drawing

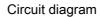


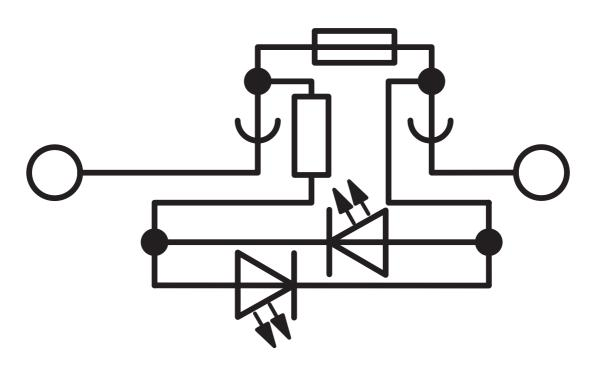
Fuse terminal block in single arrangement, block consisting of one fuse terminal block and 4 feed-through terminal blocks



3270203

https://www.phoenixcontact.com/sg/products/3270203







3270203

https://www.phoenixcontact.com/sg/products/3270203

Approvals

To download certificates, visit the product detail page: https://www.phoenixcontact.com/sg/products/3270203

CSA Approval ID: 13631				
	Nominal voltage U_N	Nominal current I _N	Cross section AWG	Cross section mm ²
Use group B				
	300 V	6.3 A	24 - 10	-
Use group C				
	300 V	6.3 A	24 - 10	-

EAC	EAC
LIIL	Approval ID: RU C-DE.BL08.B.00644

e 91 2 us	cULus Recognized
G TAB US	Approval ID: E60425

e 911 us	cULus Recognized
C 742 US	Approval ID: E60425



3270203

https://www.phoenixcontact.com/sg/products/3270203

Classifications

UNSPSC 21.0

ECLASS

	ECLASS-11.0	27141116	
	ECLASS-12.0	27141116	
	ECLASS-13.0	27250113	
ETIM			
	ETIM 9.0	EC000899	
UN	ISPSC		

39121400



3270203

https://www.phoenixcontact.com/sg/products/3270203

Environmental product compliance

EU RoHS

Fulfills EU RoHS substance requirements	Yes, No exemptions	
China RoHS		
Environment friendly use period (EFUP)	EFUP-E	
	No hazardous substances above the limits	
EU REACH SVHC		
REACH candidate substance (CAS No.)	No substance above 0.1 wt%	

Phoenix Contact 2025 @ - all rights reserved https://www.phoenixcontact.com

PHOENIX CONTACT SEA Pte. Ltd. 105 Eunos Avenue 3, #04-00 Singapore 409836 +65 6228 4900 marketing@phoenixcontact.com.sg