

3046427

https://www.phoenixcontact.com/sg/products/3046427

Please be informed that the data shown in this PDF document is generated from our online catalog. Please find the complete data in the user documentation. Our general terms of use for downloads are valid.



Fuse modular terminal block, fuse type: Glass / ceramics / ..., fuse type: G / 6,3 x 32, nom. voltage: 60 V, nominal current: 10 A, connection method: Screw connection, Rated cross section:  $6~\text{mm}^2$ , cross section:  $0.2~\text{mm}^2$ -  $10~\text{mm}^2$ , mounting type: NS 35/7,5, NS 35/15, color: black

### Your advantages

- · An extremely compact design
- · Test pick-off on both sides in the fuse lever
- · Tested for railway applications

#### Commercial data

Item number	3046427
Packing unit	50 pc
Minimum order quantity	1 pc
Sales key	0185*
Product key	BE1134
Catalog page	Page 173 (C-1-2019)
GTIN	4046356055826
Weight per piece (including packing)	25.28 g
Weight per piece (excluding packing)	25.28 g
Customs tariff number	85369095
Country of origin	PL



3046427

https://www.phoenixcontact.com/sg/products/3046427

### Technical data

#### Notes

General	The current is determined by the fuse used, the voltage by the selected LED.
	If the fuse is faulty, the downstream circuit will not be disconnected.

### Product properties

Product type	Fuse terminal block
Area of application	Railway industry
	Machine building
	Plant engineering
Number of connections	2
Number of rows	1
Potentials	1

#### Insulation characteristics

Overvoltage category	III
Degree of pollution	3

### Electrical properties

Fuse type	Glass / ceramics /
Rated surge voltage	6 kV
Maximum power dissipation for nominal condition	1.31 W
Fuse	G / 6,3 x 32
LED voltage range	30 V AC/DC 60 V AC/DC
Maximum current with single arrangement	10 A
LED current range	0.4 mA 0.86 mA
Maximum power dissipation	max. 1.6 W (with single arrangement of the fuse terminal block in the event of overload)
	max. 1.6 W (With interconnected arrangement of several fuse terminal blocks in the event of overload)
	max. 4 W (with single arrangement of the fuse terminal block in the event of a short-circuit)
	max. 2.5 W (With interconnected arrangement of several fuse terminal blocks in the event of a short-circuit)

#### Input data

LED voltage range	30 V AC/DC 60 V AC/DC

#### Connection data

Number of connections per level	2	
Nominal cross section	6 mm <sup>2</sup>	
Loyal 4 above 4 balow 4		
Level 1 above 1 below 1		



3046427

https://www.phoenixcontact.com/sg/products/3046427

Tightening torque	1.5 1.8 Nm
Stripping length	10 mm
Internal cylindrical gage	A5
Connection in acc. with standard	IEC 60947-7-3
Conductor cross section rigid	0.2 mm² 10 mm²
Cross section AWG	24 8 (converted acc. to IEC)
Conductor cross section flexible	0.2 mm² 10 mm²
Conductor cross section, flexible [AWG]	24 8 (converted acc. to IEC)
Conductor cross-section flexible (ferrule without plastic sleeve)	0.25 mm² 6 mm²
Flexible conductor cross section (ferrule with plastic sleeve)	0.25 mm² 6 mm²
2 conductors with same cross section, solid	0.2 mm² 2.5 mm²
2 conductors with same cross section, flexible	0.2 mm² 2.5 mm²
2 conductors with same cross section, flexible, with ferrule without plastic sleeve	0.25 mm² 1.5 mm²
2 conductors with the same cross section, flexible, with TWIN ferrule with plastic sleeve	0.5 mm² 4 mm²
Nominal current	10 A
Maximum load current	10 A (the current is determined by the fuse used)
Nominal voltage	60 V
Nominal cross section	6 mm²

#### **Dimensions**

Width	8.2 mm
Height	57.8 mm
Depth on NS 35/7,5	75.6 mm
Depth on NS 35/15	83.1 mm

### Material specifications

Color	black (RAL 9005)
Flammability rating according to UL 94	V0
Insulating material group	I
Insulating material	PA
Static insulating material application in cold	-60 °C
Temperature index of insulation material (DIN EN 60216-1 (VDE 0304-21))	125 °C
Relative insulation material temperature index (Elec., UL 746 B)	130 °C
Fire protection for rail vehicles (DIN EN 45545-2) R22	HL 1 - HL 3
Fire protection for rail vehicles (DIN EN 45545-2) R23	HL 1 - HL 3
Fire protection for rail vehicles (DIN EN 45545-2) R24	HL 1 - HL 3
Fire protection for rail vehicles (DIN EN 45545-2) R26	HL 1 - HL 3
Calorimetric heat release NFPA 130 (ASTM E 1354)	27,5 MJ/kg
Surface flammability NFPA 130 (ASTM E 162)	passed
Specific optical density of smoke NFPA 130 (ASTM E 662)	passed
Smoke gas toxicity NFPA 130 (SMP 800C)	passed



3046427

https://www.phoenixcontact.com/sg/products/3046427

### Mechanical properties

$N A \triangle A$	^haı	nical	l data

Open side panel	No

#### Environmental and real-life conditions

#### Ambient conditions

Ambient temperature (operation)	-60 °C 110 °C (Operating temperature range incl. self-heating; for max. short-term operating temperature, see RTI Elec.)
Ambient temperature (storage/transport)	-25 °C 60 °C (for a short time, not exceeding 24 h, -60 °C to +70 °C)
Ambient temperature (assembly)	-5 °C 70 °C
Ambient temperature (actuation)	-5 °C 70 °C
Permissible humidity (operation)	20 % 90 %
Permissible humidity (storage/transport)	30 % 70 %

### Standards and regulations

Connection in acc. with standard	IFC 60947-7-3
Commodition in acc. With Standard	120 000 11 1 0

### Mounting

Mounting type	NS 35/7,5
	NS 35/15

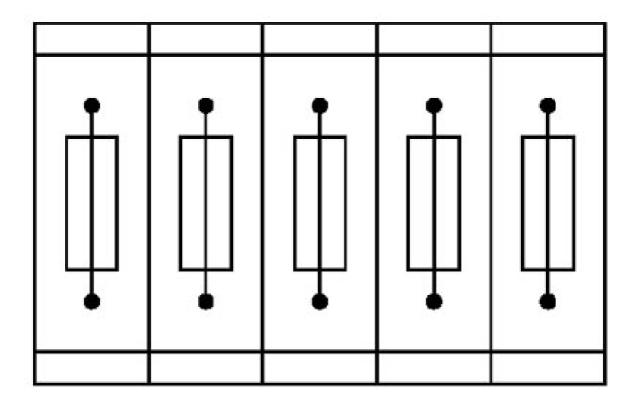


3046427

https://www.phoenixcontact.com/sg/products/3046427

## Drawings

Application drawing



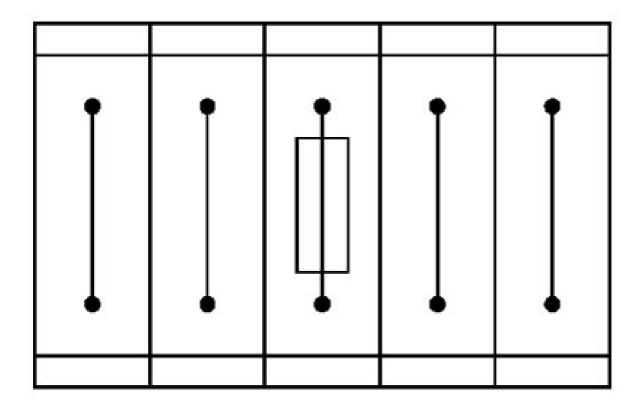
Fuse terminal blocks in interconnected arrangement, block consisting of 5 fuse terminal blocks



3046427

https://www.phoenixcontact.com/sg/products/3046427

Application drawing



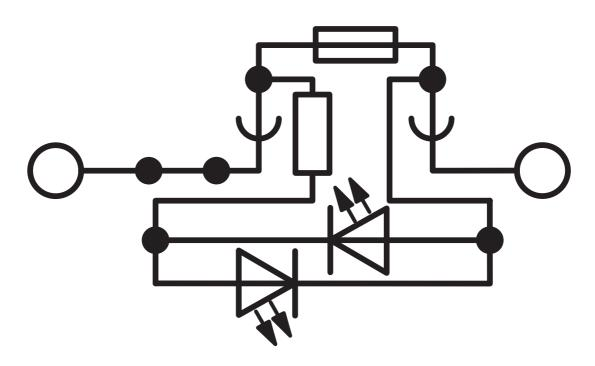
Fuse terminal block in single arrangement, block consisting of one fuse terminal block and 4 feed-through terminal blocks



3046427

https://www.phoenixcontact.com/sg/products/3046427

### Circuit diagram





3046427

https://www.phoenixcontact.com/sg/products/3046427

### **Approvals**

To download certificates, visit the product detail page: https://www.phoenixcontact.com/sg/products/3046427

Approval ID: TAE00001S9



CSA

Approval ID: 13631

IECEE CB Scheme Approval ID: NL-23159_A1					
		Nominal voltage U <sub>N</sub>	Nominal current I <sub>N</sub>	Cross section AWG	Cross section mm <sup>2</sup>
		60 V	10 A	-	-

C		Г	Ε
Ľ	П	L	۸.

EAC

Approval ID: EACKZ 08593



cULus Recognized

Approval ID: E60425

KEMA-KEUR Approval ID: 71-104946					
		Nominal voltage U <sub>N</sub>	Nominal current I <sub>N</sub>	Cross section AWG	Cross section mm <sup>2</sup>
		60 V	10 A	-	-



**CSA** 

Approval ID: 13631



cULus Recognized

Approval ID: E60425



3046427

https://www.phoenixcontact.com/sg/products/3046427

## Classifications

UNSPSC 21.0

#### **ECLASS**

	ECLASS-11.0	27141116
	ECLASS-12.0	27141116
	ECLASS-13.0	27250113
ET	IM	
	ETIM 9.0	EC000899
UN	ISPSC	

39121400



3046427

https://www.phoenixcontact.com/sg/products/3046427

## Environmental product compliance

#### EU RoHS

Fulfills EU RoHS substance requirements	Yes
Exemption	6(c)
China RoHS	
Environment friendly use period (EFUP)	EFUP-50
	An article-related China RoHS declaration table can be found in the download area for the respective article under "Manufacturer declaration". For all articles with EFUP-E, no China RoHS declaration table issued and required.
EU REACH SVHC	
REACH candidate substance (CAS No.)	Lead(CAS: 7439-92-1)
SCIP	1f1a8bdd-0dac-4c67-9ed3-9b1ecdb5a8d9

Phoenix Contact 2025 © - all rights reserved https://www.phoenixcontact.com

PHOENIX CONTACT SEA Pte. Ltd. 105 Eunos Avenue 3, #04-00 Singapore 409836 +65 6228 4900 marketing@phoenixcontact.com.sg