

3214323

https://www.phoenixcontact.com/sg/products/3214323

Please be informed that the data shown in this PDF document is generated from our online catalog. Please find the complete data in the user documentation. Our general terms of use for downloads are valid.



Fuse modular terminal block, fuse type: Glass / ceramics / ..., fuse type: G / 5 x 20, nom. voltage: 250 V, Thermal continuous current I_{th} : 30 A, connection method: Screw connection, Rated cross section: 4 mm², cross section: 0.14 mm²- 6 mm², connection method: Screw connection, Rated cross section: 4 mm², cross section: 0.14 mm²- 6 mm², mounting type: NS 35/7,5, NS 35/15, color: black

Commercial data

Item number	3214323
Packing unit	50 pc
Minimum order quantity	50 pc
Sales key	****
Product key	BE1136
Catalog page	Page 162 (C-1-2019)
GTIN	4046356895156
Weight per piece (including packing)	36.118 g
Weight per piece (excluding packing)	36.118 g
Customs tariff number	85369095
Country of origin	PL



3214323

https://www.phoenixcontact.com/sg/products/3214323

Technical data

Notes

General	The current is determined by the fuse used, the voltage by the selected LED. If the fuse is faulty, the downstream circuit will not be disconnected.
	disconnected.

Product properties

Product type	Ground terminal block
Number of connections	5
Number of rows	3
Potentials	3

Insulation characteristics

Overvoltage category	III
Degree of pollution	3

Electrical properties

Glass / ceramics /
6 kV
1.02 W
G / 5 x 20
110 V AC 250 V AC
0.41 mA 0.96 mA
max. 1.6 W (with single arrangement of the fuse terminal block in the event of overload)
max. 1.6 W (With interconnected arrangement of several fuse terminal blocks in the event of overload)
max. 4 W (with single arrangement of the fuse terminal block in the event of a short-circuit)
max. 2.5 W (With interconnected arrangement of several fuse terminal blocks in the event of a short-circuit)

Input data

LED voltage range	110 V AC 250 V AC

Connection data

Number of connections per level	2
Nominal cross section	4 mm²

Level 1

Level 1	
Screw thread	M3
Note	Please observe the current carrying capacity of the DIN rails.
Tightening torque	0.6 0.8 Nm
Stripping length	9 mm
Internal cylindrical gage	A4



3214323

https://www.phoenixcontact.com/sg/products/3214323

	B3
Connection in acc. with standard	IEC 60947-7-1/IEC 60947-7-2
Conductor cross section rigid	0.14 mm² 6 mm²
Cross section AWG	26 10 (converted acc. to IEC)
Conductor cross section flexible	0.14 mm² 6 mm²
Conductor cross section, flexible [AWG]	26 10 (converted acc. to IEC)
Conductor cross-section flexible (ferrule without plastic sleeve)	0.25 mm² 4 mm²
Flexible conductor cross section (ferrule with plastic sleeve)	0.14 mm² 4 mm²
2 conductors with same cross section, solid	0.14 mm² 1.5 mm²
2 conductors with same cross section, flexible	0.14 mm² 1.5 mm²
2 conductors with same cross section, flexible, with ferrule without plastic sleeve	0.14 mm² 1.5 mm²
2 conductors with the same cross section, flexible, with TWIN ferrule with plastic sleeve	0.5 mm² 1.5 mm²
Thermal continuous current I _{th}	30 A
Maximum load current	36 A (with 6 mm² conductor cross section)
Nominal voltage	250 V (the voltage is determined by the light indicator.)
Nominal cross section	4 mm²
vel 2	
Screw thread	M3
Tightening torque	0.6 0.8 Nm
Stripping length	9 mm
Internal cylindrical gage	A4
	B3
Connection in acc. with standard	IEC 60947-7-3
Conductor cross section rigid	0.14 mm² 6 mm²
Cross section AWG	26 10 (converted acc. to IEC)
Conductor cross section flexible	0.14 mm² 6 mm²
Conductor cross section, flexible [AWG]	26 10 (converted acc. to IEC)
Conductor cross-section flexible (ferrule without plastic sleeve)	0.25 mm² 4 mm²
Flexible conductor cross section (ferrule with plastic sleeve)	0.14 mm² 4 mm²
2 conductors with same cross section, solid	0.14 mm² 1.5 mm²
2 conductors with same cross section, flexible, with ferrule without plastic sleeve	0.14 mm² 1.5 mm²
2 conductors with the same cross section, flexible, with TWIN	0.5 mm² 1.5 mm²

Ex data

Rated data (ATEX/IECEx)

ferrule with plastic sleeve

Maximum load current

Nominal current

Nominal voltage

Nominal cross section

Identification	ⓑ II 3 G Ex ec IIC Gc
----------------	-----------------------

6.3 A

4 mm²

6.3 A (the current is determined by the fuse used)250 V (the voltage is determined by the fuse used)



3214323

https://www.phoenixcontact.com/sg/products/3214323

Operating temperature range	-60 °C 130 °C
Ex-certified accessories	1205053 SZS 0,6X3,5
	3022276 CLIPFIX 35-5
	3022218 CLIPFIX 35
Rated voltage	500 V
	250 V
output	(Permanent)
x connection data General	
Torque range	0.6 Nm 0.8 Nm
Nominal cross section	4 mm²
Rated cross section AWG	12
Connection capacity rigid	0.14 mm² 6 mm²
Connection capacity AWG	26 10
Connection capacity flexible	0.14 mm² 6 mm²
Connection capacity AWG	26 10
2 conductors with same cross section, solid	0.14 mm² 1.5 mm²
2 conductors with the same cross-section AWG rigid	26 16
2 conductors with same cross section, stranded	0.14 mm² 1.5 mm²
2 conductors with the same cross-section AWG flexible	26 16
Conductor cross section flexible, with ferrule without plastic sleeve min.	0.14 mm²
Conductor cross section flexible, with ferrule without plastic sleeve max.	4 mm²
Single conductor/terminal point, flexible, with ferrule, without plastic sleeve, AWG	26 12
output	(Permanent)
x level Level 2	
Rated current	20 A (4 mm²)
Maximum load current	20 A (6 mm²)
Contact resistance	0.6 mΩ
Temperature increase	40 K (20 A/4 mm²)
output	(Permanent)
x level Level 3	
Rated current	6.3 A (4 mm²)
Maximum load current	6.3 A (4 mm²)
Contact resistance	5 mΩ
Contact resistance	31112
nensions	
Width	6.2 mm
Height	92.7 mm
	32.7 Hilli
Depth	94.5 mm
Depth Depth on NS 35/7,5	



3214323

https://www.phoenixcontact.com/sg/products/3214323

Material specifications

Color	black (RAL 9005)
Flammability rating according to UL 94	V0
Insulating material group	1
Insulating material	PA
Static insulating material application in cold	-60 °C
Relative insulation material temperature index (Elec., UL 746 B)	130 °C
Fire protection for rail vehicles (DIN EN 45545-2) R22	HL 1 - HL 3
Fire protection for rail vehicles (DIN EN 45545-2) R23	HL 1 - HL 3
Fire protection for rail vehicles (DIN EN 45545-2) R24	HL 1 - HL 3
Fire protection for rail vehicles (DIN EN 45545-2) R26	HL 1 - HL 3
Surface flammability NFPA 130 (ASTM E 162)	passed
Specific optical density of smoke NFPA 130 (ASTM E 662)	passed
Smoke gas toxicity NFPA 130 (SMP 800C)	passed

Mechanical properties

Mechanical data

Open side panel	No

Environmental and real-life conditions

Oscillation/broadband noise

Specification	DIN EN 50155 (VDE 0115-200):2008-03
Spectrum	Service life test category 1, class B, body mounted
Frequency	$f_1 = 5 \text{ Hz to } f_2 = 150 \text{ Hz}$
ASD level	0.964 (m/s²)²/Hz
Acceleration	0.58g
Test duration per axis	5 h
Test directions	X-, Y- and Z-axis
Result	Test passed

Shocks

Specification	DIN EN 50155 (VDE 0115-200):2008-03
Pulse shape	Half-sine
Acceleration	5g
Shock duration	30 ms
Number of shocks per direction	3
Test directions	X-, Y- and Z-axis (pos. and neg.)
Result	Test passed

Ambient conditions

Ambient temperature (operation)	-60 °C 110 °C (Operating temperature range incl. self-heating; for max. short-term operating temperature, see RTI Elec.)
Ambient temperature (storage/transport)	-25 °C 60 °C (for a short time, not exceeding 24 h, -60 °C to +70 °C)



3214323

https://www.phoenixcontact.com/sg/products/3214323

Ambient temperature (assembly)	-5 °C 70 °C
Ambient temperature (actuation)	-5 °C 70 °C
Permissible humidity (operation)	20 % 90 %
Permissible humidity (storage/transport)	30 % 70 %
Standards and regulations	
Connection in acc. with standard	IEC 60947-7-1/IEC 60947-7-2
	IEC 60947-7-3
Mounting	
Mounting type	NS 35/7,5

NS 35/15

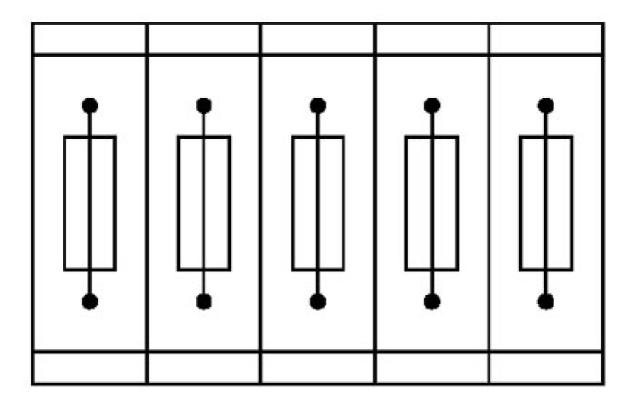


3214323

https://www.phoenixcontact.com/sg/products/3214323

Drawings

Application drawing



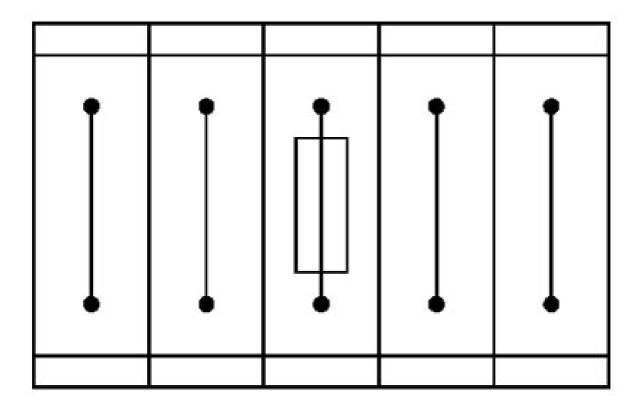
Fuse terminal blocks in interconnected arrangement, block consisting of 5 fuse terminal blocks



3214323

https://www.phoenixcontact.com/sg/products/3214323

Application drawing



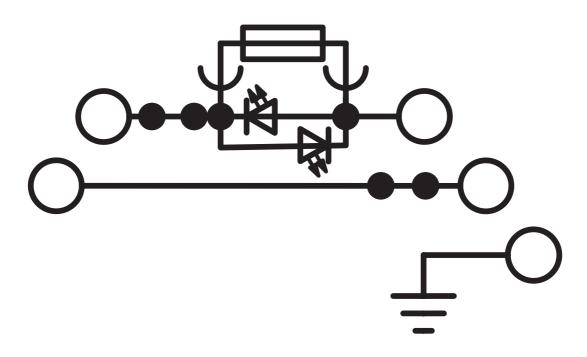
Fuse terminal block in single arrangement, block consisting of one fuse terminal block and 4 feed-through terminal blocks



3214323

https://www.phoenixcontact.com/sg/products/3214323

Circuit diagram





3214323

https://www.phoenixcontact.com/sg/products/3214323

Approvals

To download certificates, visit the product detail page: https://www.phoenixcontact.com/sg/products/3214323



cULus Recognized

Approval ID: E60425



cULus Recognized

Approval ID: E60425

cUL Recognized Approval ID: E192998				
	Nominal voltage U_N	Nominal current I _N	Cross section AWG	Cross section mm ²
PE connection	-	-	26 - 10	26 - 10
with cartridge fuse-link	300 V	16 A	26 - 10	26 - 10
middle level	300 V	20 A	26 - 10	26 - 10



ECEx

Approval ID: IECExKIWA14.0014U

SU UL Recognized Approval ID: E192998				
	Nominal voltage U_N	Nominal current I _N	Cross section AWG	Cross section mm ²
PE connection	-	-	26 - 10	-
with cartridge fuse-link	300 V	16 A	26 - 10	-
middle level	300 V	20 A	26 - 10	-



CCC

Approval ID: 2020322313000632



ATEX

Approval ID: KIWA14ATEX0025U



UKCA-EX

Approval ID: CSAE 21UKEX3606U



EAC Ex

Approval ID: KZ 7500525010101950



3214323

https://www.phoenixcontact.com/sg/products/3214323

cULus Recognized



3214323

https://www.phoenixcontact.com/sg/products/3214323

Classifications

UNSPSC 21.0

ECLASS

ECLASS-11.0	27141116
ECLASS-12.0	27141116
ECLASS-13.0	27250113
ETIM	
ETIM 9.0	EC000899
UNSPSC	

39121400



3214323

https://www.phoenixcontact.com/sg/products/3214323

Environmental product compliance

EU RoHS

Fulfills EU RoHS substance requirements	Yes
Exemption	6(c)
China RoHS	
Environment friendly use period (EFUP)	EFUP-50
	An article-related China RoHS declaration table can be found in the download area for the respective article under "Manufacturer declaration". For all articles with EFUP-E, no China RoHS declaration table issued and required.
EU REACH SVHC	
REACH candidate substance (CAS No.)	Lead(CAS: 7439-92-1)
SCIP	3d20c32a-81c4-4682-ade6-1e4e14a774ed

Phoenix Contact 2025 © - all rights reserved https://www.phoenixcontact.com

PHOENIX CONTACT SEA Pte. Ltd. 105 Eunos Avenue 3, #04-00 Singapore 409836 +65 6228 4900 marketing@phoenixcontact.com.sg