

3002612

https://www.phoenixcontact.com/sg/products/3002612

Please be informed that the data shown in this PDF document is generated from our online catalog. Please find the complete data in the user documentation. Our general terms of use for downloads are valid.



Fuse modular terminal block, fuse type: Glass / ceramics / ..., fuse type: G / 5×20 , nom. voltage: 500 V, nominal current: 28 A, connection method: Push-in connection, Rated cross section: 4 mm^2 , cross section: 0.2 mm^2 - 6 mm^2 , connection method: Push-in connection, Rated cross section: 4 mm^2 , cross section: 0.2 mm^2 - 6 mm^2 , mounting type: NS 35/7,5, NS 35/15, color: black

Your advantages

· Easy and tool-free direct plug-in thanks to push-in multi-conductor connection

Commercial data

Item number	3002612
Packing unit	50 pc
Minimum order quantity	50 pc
Sales key	****
Product key	BE2236
Catalog page	Page 102 (C-1-2019)
GTIN	4055626370255
Weight per piece (including packing)	27.48 g
Weight per piece (excluding packing)	29.864 g
Customs tariff number	85369095
Country of origin	CN



3002612

https://www.phoenixcontact.com/sg/products/3002612

Technical data

Notes

General	The current is determined by the fuse used, the voltage by the selected LED. If the fuse is faulty, the downstream circuit will not be disconnected.
---------	---

Product properties

Product type	Fuse terminal block
Number of connections	4
Number of rows	3
Potentials	2

Insulation characteristics

Overvoltage category	III
Degree of pollution	3

Electrical properties

Fuse type	Glass / ceramics /
Rated surge voltage	6 kV
Maximum power dissipation for nominal condition	1.02 W
Fuse	G / 5 x 20
LED voltage range	110 V AC/DC 250 V AC/DC
LED current range	0.41 mA 0.96 mA
Maximum power dissipation	max. 1.6 W (with single arrangement of the fuse terminal block in the event of overload)
	max. 1.6 W (With interconnected arrangement of several fuse terminal blocks in the event of overload)
	max. 4 W (with single arrangement of the fuse terminal block in the event of a short-circuit)
	max. 2.5 W (With interconnected arrangement of several fuse terminal blocks in the event of a short-circuit)

Input data

LED voltage range	110 V AC/DC 250 V AC/DC
-------------------	-------------------------

Connection data

Number of connections per level	2
Nominal cross section	4 mm²

Level 1

Level I	
Stripping length	10 mm 12 mm
Internal cylindrical gage	A4
Connection in acc. with standard	IEC 60947-7-3
Conductor cross section rigid	0.2 mm² 6 mm²
Cross section AWG	24 10 (converted acc. to IEC)



3002612

https://www.phoenixcontact.com/sg/products/3002612

Conductor cross section flexible	0.2 mm² 6 mm²
Conductor cross section, flexible [AWG]	24 10 (converted acc. to IEC)
Conductor cross-section flexible (ferrule without plastic sleeve)	0.25 mm² 4 mm²
Flexible conductor cross section (ferrule with plastic sleeve)	0.25 mm² 4 mm²
2 conductors with the same cross section, flexible, with TWIN ferrule with plastic sleeve	0.5 mm² 1 mm²
Nominal current	28 A
Maximum load current	32 A (with 6 mm² conductor cross section, rigid)
Nominal voltage	500 V
Nominal cross section	4 mm²
evel 2	
Stripping length	10 mm 12 mm
Connection in acc. with standard	IEC 60947-7-3
Conductor cross section rigid	0.2 mm² 6 mm²
Cross section AWG	24 10 (converted acc. to IEC)
Conductor cross section flexible	0.2 mm² 6 mm²
Conductor cross section, flexible [AWG]	24 10 (converted acc. to IEC)
Conductor cross-section flexible (ferrule without plastic sleeve)	0.25 mm² 4 mm²
Flexible conductor cross section (ferrule with plastic sleeve)	0.25 mm² 4 mm²
Conductor cross-section flexible (2 conductors with the same cross-section, with TWIN ferrule and plastic sleeve)	0.5 mm² 1 mm²
Nominal current	6.3 A
Maximum load current	6.3 A (the current is determined by the fuse used)
Nominal voltage	250 V (the voltage is determined by the light indicator.)
Nominal cross section	4 mm²
evel 1 Connection cross sections directly pluggable	
Conductor cross section rigid	0.5 mm² 6 mm²
Conductor cross section, rigid [AWG]	20 10 (converted acc. to IEC)
Conductor cross-section flexible (ferrule without plastic sleeve)	0.5 mm² 4 mm²
Flexible conductor cross section (ferrule with plastic sleeve)	0.5 mm² 4 mm²
evel 2 Connection cross sections directly pluggable	
Conductor cross section rigid	0.5 mm² 6 mm²
Conductor cross section, rigid [AWG]	20 10 (converted acc. to IEC)
Conductor cross-section flexible (ferrule without plastic sleeve)	0.5 mm² 4 mm²
Flexible conductor cross section (ferrule with plastic sleeve)	0.5 mm² 4 mm²

Ex data

Rated data (ATEX/IECEx)

Identification	€ II 3 G Ex ec IIC Gc
Operating temperature range	-60 °C 130 °C
Ex-certified accessories	3002619 D-PT 4-PE/L/HESI
	1205066 SZS 1,0X4,0 VDE



3002612

https://www.phoenixcontact.com/sg/products/3002612

	3022276 CLIPFIX 35-5
	3022218 CLIPFIX 35
List of bridges	Plug-in bridge / FBS 2-6 / 3030336
	Plug-in bridge / FBS 3-6 / 3030242
	Plug-in bridge / FBS 4-6 / 3030255
	Plug-in bridge / FBS 5-6 / 3030349
	Plug-in bridge / FBS 10-6 / 3030271
	Plug-in bridge / FBS 20-6 / 3030365
Bridge data	19 A / 4 mm²
Rated voltage	275 V
for bridging with bridge	275 V
- At bridging between non-adjacent terminal blocks	275 V
- At cut-to-length bridging with cover	275 V
Rated insulation voltage	250 V
output	(Permanent)
Ev connection data Constal	
Ex connection data General	A2
Nominal cross section	4 mm²
Rated cross section AWG	12
Connection capacity rigid	0.2 mm² 6 mm²
Connection capacity AWG	24 10
Connection capacity flexible	0.2 mm² 4 mm²
Connection capacity AWG	24 12
output	(Permanent)
Ex level Level 2	
Rated current	29 A (4 mm²)
Maximum load current	32 A (6 mm²)
Contact resistance	0.9 mΩ
Temperature increase	40 K (29 A/4 mm²)
output	(Permanent)
Ex level Level 3	
Rated current	6.3 A (4 mm²)
Maximum load current	6.3 A (6 mm²)
Contact resistance	5 mΩ
Dimensions	
Width	6.2 mm
Height	118.5 mm
Depth	82.6 mm
Depth on NS 35/7,5	83.9 mm
Depth on NS 35/15	91.4 mm
Dopar on No our to	V 1.7 IIIIII

Material specifications



3002612

https://www.phoenixcontact.com/sg/products/3002612

Color	black (RAL 9005)
Flammability rating according to UL 94	V0
Insulating material group	I
Insulating material	PA
Static insulating material application in cold	-60 °C
Temperature index of insulation material (DIN EN 60216-1 (VDE 0304-21))	130 °C
Relative insulation material temperature index (Elec., UL 746 B)	130 °C
Fire protection for rail vehicles (DIN EN 45545-2) R22	HL 1 - HL 3
Fire protection for rail vehicles (DIN EN 45545-2) R23	HL 1 - HL 3
Fire protection for rail vehicles (DIN EN 45545-2) R24	HL 1 - HL 3
Fire protection for rail vehicles (DIN EN 45545-2) R26	HL 1 - HL 3
Calorimetric heat release NFPA 130 (ASTM E 1354)	28 MJ/kg
Surface flammability NFPA 130 (ASTM E 162)	passed
Specific optical density of smoke NFPA 130 (ASTM E 662)	passed
Smoke gas toxicity NFPA 130 (SMP 800C)	passed

Mechanical properties

Mecha	nical	l data

Environmental and real-life conditions

Oscillation/broadband noise

Specification	DIN EN 50155 (VDE 0115-200):2008-03
Spectrum	Service life test category 1, class B, body mounted
Frequency	$f_1 = 5 \text{ Hz to } f_2 = 150 \text{ Hz}$
ASD level	0.964 (m/s²)²/Hz
Acceleration	0.58g
Test duration per axis	5 h
Test directions	X-, Y- and Z-axis
Result	Test passed

Shocks

Specification	DIN EN 50155 (VDE 0115-200):2008-03
Pulse shape	Half-sine
Acceleration	5g
Shock duration	30 ms
Number of shocks per direction	3
Test directions	X-, Y- and Z-axis (pos. and neg.)
Result	Test passed

Ambient conditions

Ambient temperature (operation)	-60 °C 110 °C (Operating temperature range incl. self-heating;
	for max. short-term operating temperature, see RTI Elec.)



3002612

https://www.phoenixcontact.com/sg/products/3002612

Ambient temperature (storage/transport)	-25 °C 60 °C (for a short time, not exceeding 24 h, -60 °C to +70 °C)
Ambient temperature (assembly)	-5 °C 70 °C
Ambient temperature (actuation)	-5 °C 70 °C
Permissible humidity (operation)	20 % 90 %
Permissible humidity (storage/transport)	30 % 70 %
tandards and regulations Connection in acc. with standard	IEC 60947-7-3
	IEC 60947-7-3
lounting	
Mounting type	NS 35/7,5
	NS 35/15

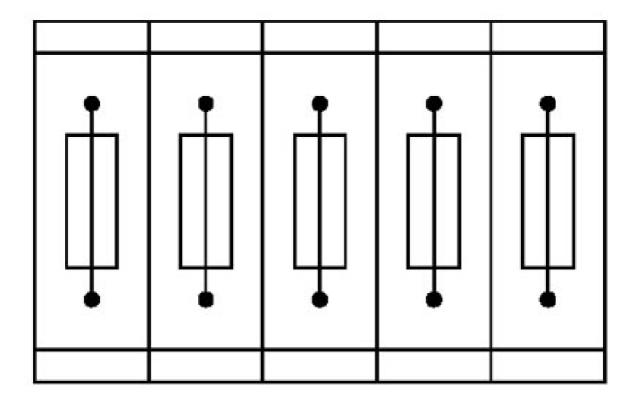


3002612

https://www.phoenixcontact.com/sg/products/3002612

Drawings

Application drawing



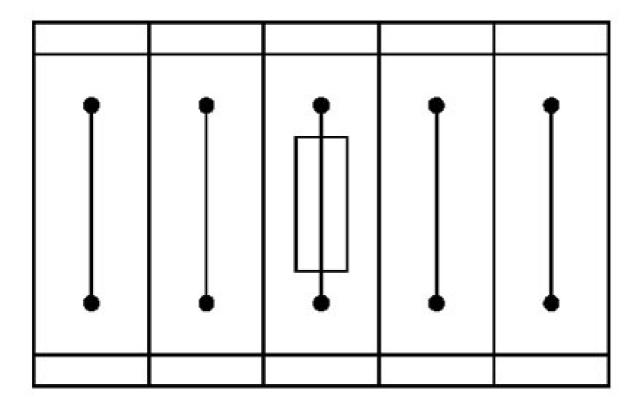
Fuse terminal blocks in interconnected arrangement, block consisting of 5 fuse terminal blocks



3002612

https://www.phoenixcontact.com/sg/products/3002612

Application drawing

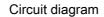


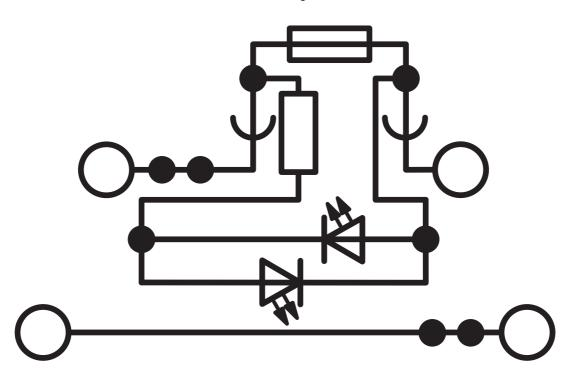
Fuse terminal block in single arrangement, block consisting of one fuse terminal block and 4 feed-through terminal blocks



3002612

https://www.phoenixcontact.com/sg/products/3002612







3002612

https://www.phoenixcontact.com/sg/products/3002612

Approvals

To download certificates, visit the product detail page: https://www.phoenixcontact.com/sg/products/3002612

CSA Approval ID: 13631				
	Nominal voltage \mathbf{U}_{N}	Nominal current I _N	Cross section AWG	Cross section mm ²
Use group B				
upper level	300 V	6.3 A	24 - 10	-
lower level	300 V	20 A	24 - 10	-
Use group C				
upper level	300 V	6.3 A	24 - 10	-
lower level	300 V	20 A	24 - 10	-
Use group D				
	600 V	5 A	24 - 10	-

EAC	EAC
LIIL	Approval ID: RU C-DE.BL08.B.00644

21/P 0	cULus Recognized
	Approval ID: E60425

c 911 us	cULus Recognized
	Approval ID: E60425

. 91 2 us	cULus Recognized
C TABUS	Approval ID: E60425

cUL Recognized Approval ID: E192998				
	Nominal voltage U _N	Nominal current I _N	Cross section AWG	Cross section mm ²
Feed-through	275 V	20 A	24 - 10	-
depending on the LED display	275 V	6.3 A	24 - 10	-

(IEĈEx	IECEx
. (Approval ID: IECExKIWA17.0025U





3002612

https://www.phoenixcontact.com/sg/products/3002612

	Nominal voltage U _N	Nominal current I _N	Cross section AWG	Cross section mm ²
Feed-through	275 V	20 A	24 - 10	-
depending on the LED display	275 V	6.3 A	24 - 10	-

	CCC
(C)	Approval ID: 2020322313000626

_	ATEV
⟨€x⟩	ATEX
	Approval ID: KIWA17ATEX0045U

€ x	UKCA-EX
(CX)	Approval ID: CSAE 21UKEX3605U

EH[Ex	EAC Ex
LIILLEA	Approval ID: KZ 7500525010101950

cULus Recognized



3002612

https://www.phoenixcontact.com/sg/products/3002612

Classifications

ECLASS

	ECLASS-11.0	27141116
	ECLASS-12.0	27141116
	ECLASS-13.0	27250113
ET	TIM	
	ETIM 9.0	EC000899
UN	NSPSC	
	UNSPSC 21.0	39121400



3002612

https://www.phoenixcontact.com/sg/products/3002612

Environmental product compliance

China RoHS

Environment friendly use period (EFUP)	EFUP-E
	No hazardous substances above the limits
EU REACH SVHC	
LO NEAGH OVIIO	

Phoenix Contact 2025 @ - all rights reserved https://www.phoenixcontact.com

PHOENIX CONTACT SEA Pte. Ltd. 105 Eunos Avenue 3, #04-00 Singapore 409836 +65 6228 4900 marketing@phoenixcontact.com.sg