

1021491

https://www.phoenixcontact.com/sg/products/1021491

Please be informed that the data shown in this PDF document is generated from our online catalog. Please find the complete data in the user documentation. Our general terms of use for downloads are valid.



Fuse modular terminal block, fuse type: Glass / ceramics / ..., fuse type: G / 5×20 , connection method: Screw connection, Rated cross section: 4 mm^2 , cross section: 0.14 mm^2 - 6 mm^2 , mounting type: NS 35/7,5, NS 35/15, color: black

Your advantages

- · An extremely compact design
- · Test pick-off on both sides in the fuse lever
- · Tested for railway applications

Commercial data

Item number	1021491
Packing unit	50 pc
Minimum order quantity	50 pc
Sales key	****
Product key	BE1134
GTIN	4055626514406
Weight per piece (including packing)	17.876 g
Weight per piece (excluding packing)	17.876 g
Customs tariff number	85369095
Country of origin	PL



1021491

https://www.phoenixcontact.com/sg/products/1021491

Technical data

Notes

General	The current is determined by the fuse used, the voltage by the selected LED. If the fuse is faulty, the downstream circuit will not be disconnected.
---------	---

Product properties

Fuse terminal block
Railway industry
Machine building
Plant engineering
2
1
1

Insulation characteristics

Overvoltage category	III
Degree of pollution	3

Electrical properties

Fuse type	Glass / ceramics /
Rated surge voltage	4 kV
Maximum power dissipation for nominal condition	1.02 W
Fuse	G / 5 x 20
LED voltage range	30 V AC/DC 60 V AC/DC
LED current range	0.4 mA 0.86 mA
Maximum power dissipation	max. 1.6 W (with single arrangement of the fuse terminal block in the event of overload)
	max. 1.6 W (With interconnected arrangement of several fuse terminal blocks in the event of overload)
	max. 4 W (with single arrangement of the fuse terminal block in the event of a short-circuit)
	max. 2.5 W (With interconnected arrangement of several fuse terminal blocks in the event of a short-circuit)

Input data

LED voltage range	30 V AC/DC 60 V AC/DC
-------------------	-----------------------

Connection data

Number of connections per level	2
Nominal cross section	4 mm²
Screw thread	M3
Tightening torque	0.6 0.8 Nm
Stripping length	9 mm



1021491

https://www.phoenixcontact.com/sg/products/1021491

Internal cylindrical gage	A4
Conductor cross section rigid	0.14 mm² 6 mm²
Cross section AWG	26 10 (converted acc. to IEC)
Conductor cross section flexible	0.14 mm² 6 mm²
Conductor cross section, flexible [AWG]	26 10 (converted acc. to IEC)
Conductor cross-section flexible (ferrule without plastic sleeve)	0.14 mm² 4 mm²
Flexible conductor cross section (ferrule with plastic sleeve)	0.14 mm² 4 mm²
2 conductors with same cross section, solid	0.14 mm² 1.5 mm²
2 conductors with same cross section, flexible	0.14 mm² 1.5 mm²
Nominal cross section	4 mm²

Ex data

Rated data (ATEX/IECEx)

Identification	
Operating temperature range	-60 °C 130 °C
Ex-certified accessories	1205053 SZS 0,6X3,5
	3022276 CLIPFIX 35-5
	3022218 CLIPFIX 35
Rated voltage	275 V
Rated insulation voltage	250 V
output	(Permanent)

Ex level General

Rated current	6.3 A (4 mm²)
Maximum load current	6.3 A (6 mm²)
Contact resistance	5 mΩ

Ex connection data General

Torque range Nominal cross section 4 mm² Rated cross section AWG 12 Connection capacity rigid 0.14 mm² 6 mm² Connection capacity AWG 26 10 Connection capacity flexible 0.14 mm² 6 mm² Connection capacity AWG 26 10 2 conductors with same cross section, solid 2 conductors with the same cross-section AWG rigid 2 conductors with same cross section, stranded 2 conductors with same cross section, stranded 2 conductors with the same cross-section AWG rigid 2 conductors with the same cross-section AWG flexible 2 conductors with the same cross-section AWG flexible 2 conductor cross section flexible, with ferrule without plastic sleeve min. Conductor cross section flexible, with ferrule without plastic sleeve max. Single conductor/terminal point, flexible, with ferrule, without plastic sleeve, AWG		
Rated cross section AWG Connection capacity rigid 0.14 mm² 6 mm² Connection capacity AWG 26 10 Connection capacity flexible 0.14 mm² 6 mm² Connection capacity AWG 26 10 2 conductors with same cross section, solid 2 conductors with the same cross-section AWG rigid 2 conductors with same cross section, stranded 2 conductors with same cross-section AWG rigid 2 conductors with same cross-section AWG flexible 2 conductors with the same cross-section AWG flexible 2 conductors with the same cross-section AWG flexible 2 conductor cross section flexible, with ferrule without plastic sleeve min. Conductor cross section flexible, with ferrule without plastic sleeve max. Single conductor/terminal point, flexible, with ferrule, without 26 12	Torque range	0.6 Nm 0.8 Nm
Connection capacity rigid Connection capacity AWG Connection capacity flexible Connection capacity AWG Connection capacity AWG Connection capacity AWG 26 10 2 conductors with same cross section, solid 2 conductors with the same cross-section AWG rigid 2 conductors with same cross section, stranded 2 conductors with the same cross-section AWG flexible 2 conductors with the same cross-section AWG flexible 2 conductor cross section flexible, with ferrule without plastic sleeve min. Conductor cross section flexible, with ferrule without plastic sleeve max. Single conductor/terminal point, flexible, with ferrule, without 26 12	Nominal cross section	4 mm²
Connection capacity AWG Connection capacity flexible Connection capacity AWG 26 10 2 conductors with same cross section, solid 2 conductors with the same cross-section AWG rigid 2 conductors with same cross section, stranded 2 conductors with same cross-section AWG flexible 2 conductors with the same cross-section AWG flexible 2 conductors with the same cross-section AWG flexible 2 conductor cross section flexible, with ferrule without plastic sleeve min. Conductor cross section flexible, with ferrule without plastic sleeve max. Single conductor/terminal point, flexible, with ferrule, without 26 10 0.14 mm² 4 mm²	Rated cross section AWG	12
Connection capacity flexible Connection capacity AWG 26 10 2 conductors with same cross section, solid 2 conductors with the same cross-section AWG rigid 2 conductors with same cross section, stranded 2 conductors with same cross section, stranded 2 conductors with the same cross-section AWG flexible 2 conductors with the same cross-section AWG flexible 26 16 Conductor cross section flexible, with ferrule without plastic sleeve min. Conductor cross section flexible, with ferrule without plastic sleeve max. Single conductor/terminal point, flexible, with ferrule, without 26 12	Connection capacity rigid	0.14 mm² 6 mm²
Connection capacity AWG 26 10 2 conductors with same cross section, solid 2 conductors with the same cross-section AWG rigid 26 16 2 conductors with same cross section, stranded 2 conductors with the same cross-section AWG flexible 2 conductors with the same cross-section AWG flexible 26 16 Conductor cross section flexible, with ferrule without plastic sleeve min. Conductor cross section flexible, with ferrule without plastic sleeve max. Single conductor/terminal point, flexible, with ferrule, without 26 12	Connection capacity AWG	26 10
2 conductors with same cross section, solid 2 conductors with the same cross-section AWG rigid 2 conductors with same cross section, stranded 2 conductors with same cross-section AWG flexible 2 conductors with the same cross-section AWG flexible 2 conductor cross section flexible, with ferrule without plastic sleeve min. Conductor cross section flexible, with ferrule without plastic sleeve max. Single conductor/terminal point, flexible, with ferrule, without 2 conductor cross section flexible, with ferrule without plastic sleeve max.	Connection capacity flexible	0.14 mm² 6 mm²
2 conductors with the same cross-section AWG rigid 2 conductors with same cross section, stranded 2 conductors with the same cross-section AWG flexible 2 conductor with the same cross-section AWG flexible 26 16 Conductor cross section flexible, with ferrule without plastic sleeve min. Conductor cross section flexible, with ferrule without plastic sleeve max. Single conductor/terminal point, flexible, with ferrule, without 26 12	Connection capacity AWG	26 10
2 conductors with same cross section, stranded 2 conductors with the same cross-section AWG flexible 26 16 Conductor cross section flexible, with ferrule without plastic sleeve min. Conductor cross section flexible, with ferrule without plastic sleeve max. Single conductor/terminal point, flexible, with ferrule, without 26 12	2 conductors with same cross section, solid	0.14 mm² 1.5 mm²
2 conductors with the same cross-section AWG flexible Conductor cross section flexible, with ferrule without plastic sleeve min. Conductor cross section flexible, with ferrule without plastic sleeve max. Single conductor/terminal point, flexible, with ferrule, without 26 16 0.14 mm² 4 mm²	2 conductors with the same cross-section AWG rigid	26 16
Conductor cross section flexible, with ferrule without plastic sleeve min. Conductor cross section flexible, with ferrule without plastic sleeve max. Single conductor/terminal point, flexible, with ferrule, without 26 12	2 conductors with same cross section, stranded	0.14 mm² 1.5 mm²
sleeve min. Conductor cross section flexible, with ferrule without plastic sleeve max. Single conductor/terminal point, flexible, with ferrule, without 26 12	2 conductors with the same cross-section AWG flexible	26 16
sleeve max. Single conductor/terminal point, flexible, with ferrule, without 26 12	•	0.14 mm²
3 • • • • • • • • • • • • • • • • • • •	·	4 mm²
	• • • • • • • • • • • • • • • • • • • •	26 12



1021491

https://www.phoenixcontact.com/sg/products/1021491

Material specifications

Color	black (RAL 9005)
Flammability rating according to UL 94	V0
Insulating material group	I
Insulating material	PA

Mechanical properties

Mechanical data

Open side panel	No

Environmental and real-life conditions

Ambient conditions

Ambient temperature (operation)	-60 °C 110 °C (Operating temperature range incl. self-heating; for max. short-term operating temperature, see RTI Elec.)	
Ambient temperature (storage/transport)	-25 °C 60 °C (for a short time, not exceeding 24 h, -60 °C to +70 °C)	
Ambient temperature (assembly)	-5 °C 70 °C	
Ambient temperature (actuation)	-5 °C 70 °C	
Permissible humidity (operation)	20 % 90 %	
Permissible humidity (storage/transport)	30 % 70 %	

Mounting

Mounting type	NS 35/7,5
	NS 35/15

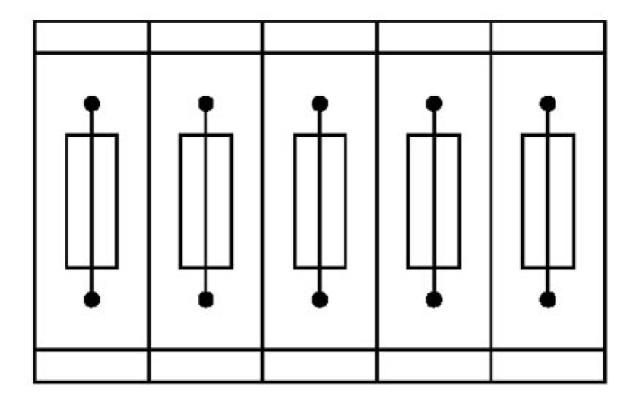


1021491

https://www.phoenixcontact.com/sg/products/1021491

Drawings

Application drawing



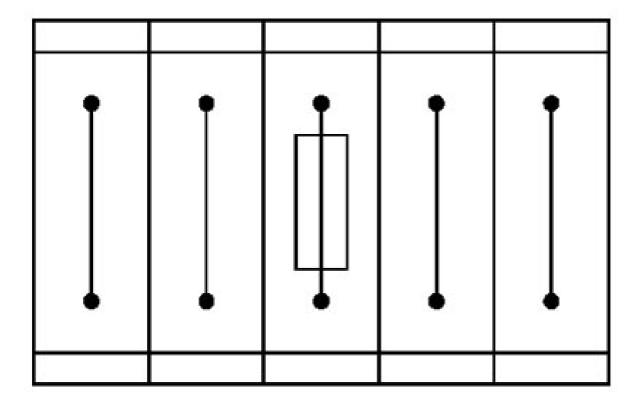
Fuse terminal blocks in interconnected arrangement, block consisting of 5 fuse terminal blocks



1021491

https://www.phoenixcontact.com/sg/products/1021491

Application drawing



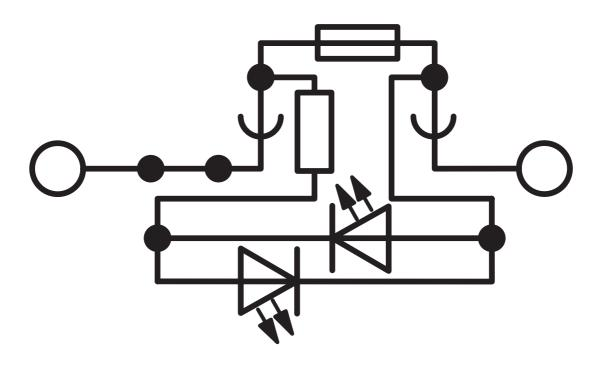
Fuse terminal block in single arrangement, block consisting of one fuse terminal block and 4 feed-through terminal blocks



1021491

https://www.phoenixcontact.com/sg/products/1021491

Circuit diagram





1021491

https://www.phoenixcontact.com/sg/products/1021491

Approvals

🌣 To download certificates, visit the product detail page: https://www.phoenixcontact.com/sg/products/1021491

.71	cUL Recognized Approval ID: E192998				
		Nominal voltage U _N	Nominal current I _N	Cross section AWG	Cross section mm ²
		500 V	10 A	26 - 10	-



ECEx

Approval ID: IECExKIWA14.0014U

7.1	UL Recognized Approval ID: E192998				
		Nominal voltage U _N	Nominal current I _N	Cross section AWG	Cross section mm ²
		500 V	10 A	26 - 10	



ATEX

Approval ID: KIWA14ATEX0025U



UKCA-EX

Approval ID: CSAE 21UKEX3606U



EAC Ex

Approval ID: KZ 7500525010101950

cULus Recognized



1021491

https://www.phoenixcontact.com/sg/products/1021491

Classifications

ECLASS

UNSPSC 21.0

	ECLASS-11.0	27141116	
	ECLASS-12.0	27141116	
	ECLASS-13.0	27250113	
ETIM			
	ETIM 9.0	EC000899	
UN	SPSC		

39121400



1021491

https://www.phoenixcontact.com/sg/products/1021491

Environmental product compliance

EU RoHS

Fulfills EU RoHS substance requirements	Yes
Exemption	6(c)
China RoHS	
Environment friendly use period (EFUP)	EFUP-50
	An article-related China RoHS declaration table can be found in the download area for the respective article under "Manufacturer declaration". For all articles with EFUP-E, no China RoHS declaration table issued and required.
EU REACH SVHC	
REACH candidate substance (CAS No.)	Lead(CAS: 7439-92-1)
SCIP	561e669b-a652-4aab-bf73-a828686cdb1d

Phoenix Contact 2025 © - all rights reserved https://www.phoenixcontact.com

PHOENIX CONTACT SEA Pte. Ltd. 105 Eunos Avenue 3, #04-00 Singapore 409836 +65 6228 4900 marketing@phoenixcontact.com.sg