

3215042

https://www.phoenixcontact.com/sg/products/3215042

Please be informed that the data shown in this PDF document is generated from our online catalog. Please find the complete data in the user documentation. Our general terms of use for downloads are valid.



Double-level terminal block, nom. voltage: 500 V, nominal current: 0.1 A, 1st and 2nd level, connection method: Push-in connection, Rated cross section: 2.5 mm², cross section: 0.14 mm² - 4 mm², mounting: NS 35/7,5, NS 35/15, color: gray

Your advantages

- · In addition to the testing option in the double function shaft, all terminal blocks provide an additional test pick-off
- The Push-in connection terminal blocks are characterized by the system features of the CLIPLINE complete system and by easy and tool-free wiring of conductors with ferrules or solid conductors
- The compact design and front connection enable wiring in a confined space

 br/>

Commercial data

Item number	3215042
Packing unit	50 pc
Minimum order quantity	50 pc
Sales key	****
Product key	BE2214
Catalog page	Page 83 (C-1-2019)
GTIN	4055626249575
Weight per piece (including packing)	11.534 g
Weight per piece (excluding packing)	10.442 g
Customs tariff number	85369010
Country of origin	CN



3215042

https://www.phoenixcontact.com/sg/products/3215042

Technical data

Product properties

Product type	Component terminal block
Area of application	Machine building
	Plant engineering
Number of connections	4
Number of rows	2
Potentials	2
Insulation characteristics	
Overvoltage category	III
Degree of pollution	3
Electrical properties	

Rated surge voltage	6 kV
---------------------	------

Connection data

Number of connections per level	2
Nominal cross section	2.5 mm²
Rated cross section AWG	12

1st and 2nd level

Stripping length	8 mm 10 mm
Internal cylindrical gage	A3
Connection in acc. with standard	IEC 60947-7-1
Conductor cross section rigid	0.14 mm² 4 mm²
Cross section AWG	26 12 (converted acc. to IEC)
Conductor cross section flexible	0.14 mm² 4 mm²
Conductor cross section, flexible [AWG]	26 12 (converted acc. to IEC)
Conductor cross-section flexible (ferrule without plastic sleeve)	0.14 mm² 2.5 mm²
Flexible conductor cross section (ferrule with plastic sleeve)	0.14 mm² 2.5 mm²
Conductor cross-section flexible (2 conductors with the same cross-section, with TWIN ferrule and plastic sleeve)	0.5 mm² 0.5 mm²
2 conductors with the same cross section, flexible, with TWIN ferrule with plastic sleeve	0.5 mm²
Nominal current	100 mA
Maximum load current	100 mA
Nominal voltage	500 V (The operating voltage is determined by the Z diode (2.4 V))
Nominal cross section	2.5 mm²
Cross section AWG	26 12 (converted acc. to IEC)
Stripping length	8 mm 10 mm

1st and 2nd level Connection cross sections directly pluggable



3215042

https://www.phoenixcontact.com/sg/products/3215042

Conductor cross-section flexible (ferrule without plastic sleeve)	0.34 mm² 2.5 mm²
Flexible conductor cross section (ferrule with plastic sleeve)	0.34 mm² 2.5 mm²

Dimensions

Width	5.2 mm
End cover width	2.2 mm
Height	68 mm
Depth	45.8 mm
Depth on NS 35/7,5	47.5 mm
Depth on NS 35/15	55 mm

Material specifications

Color	gray (RAL 7042)
Flammability rating according to UL 94	V0
Insulating material group	I
Insulating material	PA
Static insulating material application in cold	-60 °C
Temperature index of insulation material (DIN EN 60216-1 (VDE 0304-21))	130 °C
Relative insulation material temperature index (Elec., UL 746 B)	130 °C
Fire protection for rail vehicles (DIN EN 45545-2) R22	HL 1 - HL 3
Fire protection for rail vehicles (DIN EN 45545-2) R23	HL 1 - HL 3
Fire protection for rail vehicles (DIN EN 45545-2) R24	HL 1 - HL 3
Fire protection for rail vehicles (DIN EN 45545-2) R26	HL 1 - HL 3
Calorimetric heat release NFPA 130 (ASTM E 1354)	28 MJ/kg
Surface flammability NFPA 130 (ASTM E 162)	passed
Specific optical density of smoke NFPA 130 (ASTM E 662)	passed
Smoke gas toxicity NFPA 130 (SMP 800C)	passed

Mechanical properties

Mechanical data

Environmental and real-life conditions

Ambient conditions

Ambient temperature (operation)	-60 °C 110 °C (Operating temperature range incl. self-heating; for max. short-term operating temperature, see RTI Elec.)
Ambient temperature (storage/transport)	-25 °C 60 °C (for a short time, not exceeding 24 h, -60 °C to +70 °C)
Ambient temperature (assembly)	-5 °C 70 °C
Ambient temperature (actuation)	-5 °C 70 °C
Permissible humidity (operation)	20 % 90 %
Permissible humidity (storage/transport)	30 % 70 %



3215042

https://www.phoenixcontact.com/sg/products/3215042

Standards and regulations

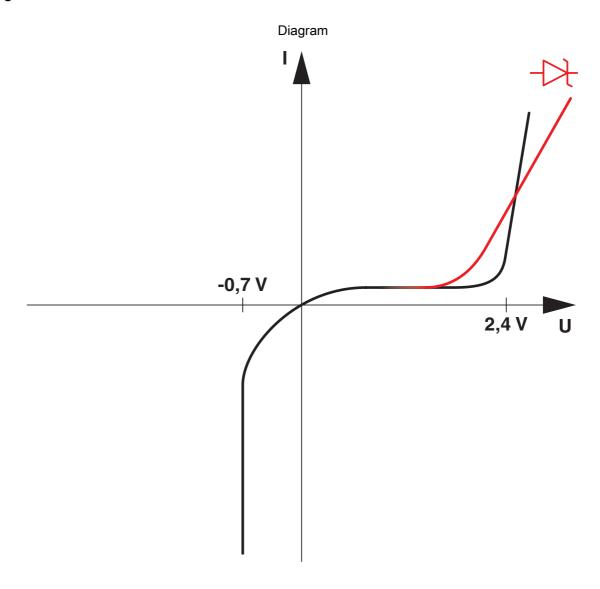
-	
Connection in acc. with standard	IEC 60947-7-1
Mounting	
Wounting	
Mounting type	NS 35/7,5
	NS 35/15



3215042

https://www.phoenixcontact.com/sg/products/3215042

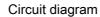
Drawings

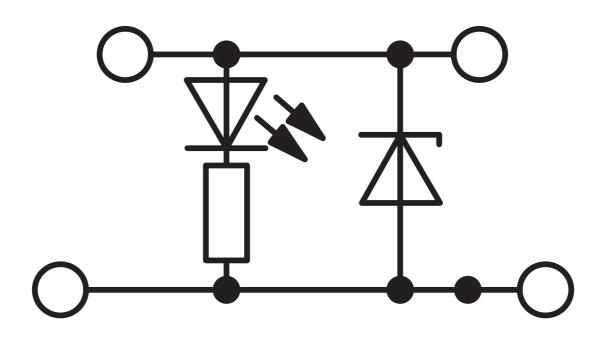




3215042

https://www.phoenixcontact.com/sg/products/3215042







3215042

https://www.phoenixcontact.com/sg/products/3215042

Approvals

To download certificates, visit the product detail page: https://www.phoenixcontact.com/sg/products/3215042



EAC

Approval ID: RU C-DE.BL08.B.00644



3215042

https://www.phoenixcontact.com/sg/products/3215042

Classifications

ECLASS

	ECLASS-11.0	27141127	
	ECLASS-12.0	27141127	
	ECLASS-13.0	27250114	
ETIM			
	ETIM 9.0	EC000903	
UNSPSC			
	UNSPSC 21.0	39121400	



3215042

https://www.phoenixcontact.com/sg/products/3215042

Environmental product compliance

EU RoHS

Fulfills EU RoHS substance requirements	Yes
Exemption	7(c)-l
China RoHS	
Environment friendly use period (EFUP)	EFUP-50
	An article-related China RoHS declaration table can be found in the download area for the respective article under "Manufacturer declaration". For all articles with EFUP-E, no China RoHS declaration table issued and required.
EU REACH SVHC	
REACH candidate substance (CAS No.)	No substance above 0.1 wt%

Phoenix Contact 2025 @ - all rights reserved https://www.phoenixcontact.com

PHOENIX CONTACT SEA Pte. Ltd. 105 Eunos Avenue 3, #04-00 Singapore 409836 +65 6228 4900 marketing@phoenixcontact.com.sg