

3260060

https://www.phoenixcontact.com/pc/products/3260060

Please be informed that the data shown in this PDF document is generated from our online catalog. Please find the complete data in the user documentation. Our general terms of use for downloads are valid.



High-current terminal block, Blocked, nom. voltage: 1000 V, nominal current: 150 A, number of connections: 10, number of positions: 5, connection method: PowerTurn connection, 1 level, cross section: 10 mm² - 70 mm², mounting type: direct screw connection, color: gray/blue/black-vellow

Your advantages

- · Quick and easy connection is now also possible for large conductors with the high-current terminal block
- · The compact design enables wiring in a confined space
- · In addition to using the existing test pick-off, pick-off terminal blocks can be connected, each of which can also accommodate two test cables
- The Push-in connection terminal blocks are characterized by the system features of the CLIPLINE complete system and by easy and tool-free wiring of conductors with ferrules or solid conductors

Commercial data

Item number	3260060
Packing unit	2 pc
Minimum order quantity	2 pc
Product key	BE2211
Catalog page	Page 137 (C-1-2019)
GTIN	4046356998710
Weight per piece (including packing)	826.5 g
Weight per piece (excluding packing)	99.99 g
Customs tariff number	85369010
Country of origin	PL



3260060

https://www.phoenixcontact.com/pc/products/3260060

Technical data

Product properties

Product type	High current terminal block
Number of positions	5
Pitch	20 mm
Number of connections	10
Number of rows	1
Potentials	1
nsulation characteristics	
Overvoltage category	
Overvoitage category	

Electrical properties

Rated surge voltage	8 kV
Maximum power dissipation for nominal condition	4.73 W

Connection data

Number of connections per level	10
Nominal cross section	50 mm²
Rated cross section AWG	2/0

1 level

i level	
Stripping length	30 mm 32 mm
Internal cylindrical gage	A10
Connection in acc. with standard	IEC 60947-7-1
Conductor cross section rigid	10 mm² 70 mm²
Cross section AWG	6 2/0 (converted acc. to IEC)
Conductor cross section flexible	10 mm² 70 mm²
Conductor cross section, flexible [AWG]	6 2/0 (converted acc. to IEC)
Conductor cross-section flexible (ferrule without plastic sleeve)	10 mm² 50 mm²
Flexible conductor cross section (ferrule with plastic sleeve)	10 mm² 50 mm²
Cross-section with insertion bridge, rigid	10 mm² 50 mm²
Cross-section with insertion bridge, flexible	10 mm² 50 mm²
Cross-section with insertion bridge, flexible, with ferrule without plastic sleeve	10 mm² 50 mm²
Cross-section with insertion bridge, flexible, with ferrule with plastic sleeve	10 mm² 50 mm²
Nominal current	150 A
Maximum load current	150 A (with 50 mm² conductor cross section)
Nominal voltage	1000 V

1 level Connection cross sections directly pluggable

Conductor cross section rigid 10 mm ² 70 mm ²	



3260060

https://www.phoenixcontact.com/pc/products/3260060

Conductor cross section, rigid [AWG]	8 2/0 (converted acc. to IEC)
Conductor cross-section flexible (ferrule without plastic sleeve)	10 mm² 50 mm²
Flexible conductor cross section (ferrule with plastic sleeve)	10 mm² 50 mm²

Ex data

Rated data (ATEX/IECEx)

Identification	
Operating temperature range	-60 °C 110 °C
Ex-certified accessories	1206612 SZF 3-1,0X5,5
	1201662 E/AL-NS 35
List of bridges	/ EB 2-20/PT / 3260067
	/ EB 3-20/PT / 3260068
Bridge data	131 A (50 mm²)
Ex temperature increase	40 K (147 A / 50 mm²)
Rated voltage	1100 V
at bridging with insertion bridge	1100 V
Rated insulation voltage	1000 V
output	(Permanent)

Ex level General

Rated current	134 A
Maximum load current	134 A
Contact resistance	0.16 mΩ

Ex connection data General

Ferrule length	30 mm 32 mm
Stripping length	30 mm
Nominal cross section	50 mm ²
Rated cross section AWG	1/0
Connection capacity rigid	10 mm² 70 mm²
Connection capacity AWG	8 2/0
Conductor cross section flexible, with ferrule without plastic sleeve min.	16 mm²
Conductor cross section flexible, with ferrule without plastic sleeve max.	50 mm ²

Dimensions

Dimensional drawing	ф ф ф
Width	100 mm
Height	101 mm
Depth	96 mm



3260060

https://www.phoenixcontact.com/pc/products/3260060

Drill hole spacing	123.4 mm
Hole diameter	6.5 mm
Pitch	20 mm

Material specifications

Color	multicolored
	gray (RAL 7042)
	blue (RAL 5015)
	black (RAL 9005)
	yellow (RAL 1018)
Flammability rating according to UL 94	V0
Insulating material group	I
Insulating material	PA
Static insulating material application in cold	-60 °C
Temperature index of insulation material (DIN EN 60216-1 (VDE 0304-21))	125 °C
Relative insulation material temperature index (Elec., UL 746 B)	130 °C
Fire protection for rail vehicles (DIN EN 45545-2) R22	HL 1 - HL 3
Fire protection for rail vehicles (DIN EN 45545-2) R23	HL 1 - HL 3
Fire protection for rail vehicles (DIN EN 45545-2) R24	HL 1 - HL 3
Fire protection for rail vehicles (DIN EN 45545-2) R26	HL 1 - HL 3
Calorimetric heat release NFPA 130 (ASTM E 1354)	27,5 MJ/kg
Surface flammability NFPA 130 (ASTM E 162)	passed
Specific optical density of smoke NFPA 130 (ASTM E 662)	passed
Smoke gas toxicity NFPA 130 (SMP 800C)	passed

Mechanical properties

Mechanical data

Woonamour data	
Open side panel	No
Technical data	
Drill hole spacing	123.4 mm

Environmental and real-life conditions

Ambient conditions

Ambient temperature (operation)	-60 °C 110 °C (Operating temperature range incl. self-heating; for max. short-term operating temperature, see RTI Elec.)
Ambient temperature (storage/transport)	-25 °C 60 °C (for a short time, not exceeding 24 h, -60 °C to +70 °C)
Ambient temperature (assembly)	-5 °C 70 °C
Ambient temperature (actuation)	-5 °C 70 °C
Permissible humidity (operation)	20 % 90 %
Permissible humidity (storage/transport)	30 % 70 %

Standards and regulations



3260060

https://www.phoenixcontact.com/pc/products/3260060

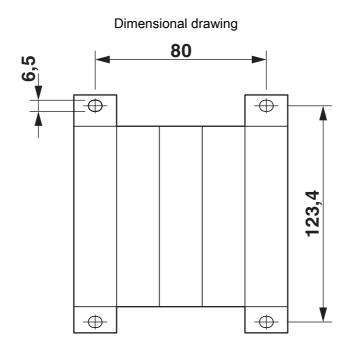
	Connection in acc. with standard	IEC 60947-7-1		
Мо	Mounting			
	Mounting type	direct screw connection		



3260060

https://www.phoenixcontact.com/pc/products/3260060

Drawings



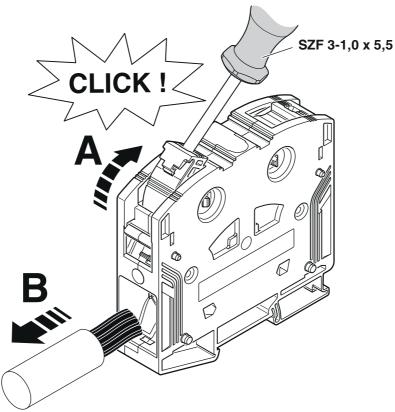


3260060

https://www.phoenixcontact.com/pc/products/3260060

Schematic diagram

PTPOWER 0,5 mm² ... 16 mm² **AGK 10-PTPOWER** 18 mm 2,5 mm² ... 35 mm² PTPOWER 35 25 mm 10 mm² ... 50 mm² PTPOWER 50 32 mm 25 mm² ... 95 mm² **PTPOWER 95** 40 mm 95 mm² ... 185 mm² PTPOWER 185 40 mm






3260060

https://www.phoenixcontact.com/pc/products/3260060

Circuit diagram





3260060

https://www.phoenixcontact.com/pc/products/3260060

Approvals

To download certificates, visit the product detail page: https://www.phoenixcontact.com/pc/products/3260060

CSA Approval ID: 13631				
	Nominal voltage \mathbf{U}_{N}	Nominal current I _N	Cross section AWG	Cross section mm ²
Use group B				
	600 V	140 A	8 - 1/0	-
Use group C				
	1000 V	140 A	8 - 1/0	-

.71	cUL Recognized Approval ID: E60425				
		Nominal voltage U _N	Nominal current I _N	Cross section AWG	Cross section mm ²
Use gr	oup C				
		1000 V	140 A	8 - 1/0	-

7/	UL Recognized Approval ID: E60425				
		Nominal voltage U _N	Nominal current I _N	Cross section AWG	Cross section mm ²
Use gro	oup E				
		1000 V	140 A	8 - 1/0	-

DNV Approval ID: TAE00000Z9		

ERC	EAC
LIIL	Approval ID: EACKZ 08593

€ x	UKCA-EX Approval ID: CML 22UKEX1227U

IECEX Approval ID: IECExSEV14.0013U				
	Nominal voltage U _N	Nominal current I _N	Cross section AWG	Cross section mm ²
Only rigid conductors	1100 V	134 A	-	10 - 70
multi-stranded with ferrule	1100 V	134 A	-	16 - 50



3260060

https://www.phoenixcontact.com/pc/products/3260060

ATEX Approval ID: SEV14ATEX0156U				
	Nominal voltage U_N	Nominal current I _N	Cross section AWG	Cross section mm ²
Only rigid conductors	1100 V	134 A	-	10 - 70
multi-stranded with ferrule	1100 V	134 A	-	16 - 50

cULus Recognized



3260060

https://www.phoenixcontact.com/pc/products/3260060

Classifications

ECLASS

	ECLASS-11.0	27141120	
	ECLASS-13.0	27250101	
ETIM			
	ETIM 9.0	EC000897	
UNSPSC			
	UNSPSC 21.0	39121400	



3260060

https://www.phoenixcontact.com/pc/products/3260060

Environmental product compliance

EU RoHS

Fulfills EU RoHS substance requirements	Yes, No exemptions		
China RoHS			
Environment friendly use period (EFUP)	EFUP-E		
	No hazardous substances above the limits		
EU REACH SVHC			
REACH candidate substance (CAS No.)	No substance above 0.1 wt%		

Phoenix Contact 2025 @ - all rights reserved https://www.phoenixcontact.com

PHOENIX CONTACT GmbH & Co. KG Flachsmarktstraße 8 D-32825 Blomberg +49 (0) 5235-3 00 info@phoenixcontact.com