

1054735

https://www.phoenixcontact.com/sg/products/1054735

Please be informed that the data shown in this PDF document is generated from our online catalog. Please find the complete data in the user documentation. Our general terms of use for downloads are valid.



High-current terminal block, Blocked, nom. voltage: 1000 V, nominal current: 309 A, number of connections: 6, number of positions: 3, connection method: PowerTurn connection, 1 level, cross section: 95 mm² - 185 mm², mounting type: direct screw connection, color: gray

Your advantages

- · Quick and easy connection is now also possible for large conductors with the high-current terminal block
- · The compact design enables wiring in a confined space
- The Push-in connection terminal blocks are characterized by the system features of the CLIPLINE complete system and by easy and tool-free wiring of conductors with ferrules or solid conductors
- In addition to using the existing test pick-off, pick-off terminal blocks can be connected, each of which can also accommodate two test cables

Commercial data

Item number	1054735
Packing unit	1 pc
Minimum order quantity	1 pc
Sales key	****
Product key	BE2211
Catalog page	Page 141 (C-1-2019)
GTIN	4055626691329
Weight per piece (including packing)	1,103.8 g
Weight per piece (excluding packing)	1,038.5 g
Customs tariff number	85369010
Country of origin	PL



https://www.phoenixcontact.com/sg/products/1054735

Technical data

roduct type	High current terminal block
Number of positions	3
Pitch	31 mm
Number of connections	6
Number of rows	1
Potentials	3
nsulation characteristics	
Overvoltage category	III
Degree of pollution	3
ectrical properties	
Rated surge voltage	8 kV
Maximum power dissipation for nominal condition	9.55 W
onnection data	
Number of connections per level	6
Nominal cross section	150 mm²
level	
Stripping length	40 mm
Internal cylindrical gage	B14
Connection in acc. with standard	IEC 60947-7-1
Conductor cross section rigid	95 mm² 185 mm²
Cross section AWG	250 kcmil 350 kcmil (converted acc. to IEC)
Conductor cross section flexible	95 mm² 185 mm²
Conductor cross section, flexible [AWG]	250 kcmil 350 kcmil (converted acc. to IEC)
Conductor cross-section flexible (ferrule without plastic sleeve)	95 mm² 150 mm²
Flexible conductor cross section (ferrule with plastic sleeve)	95 mm² 150 mm²
Cross-section with insertion bridge, rigid	95 mm² 150 mm²
Cross-section with insertion bridge, flexible	95 mm² 150 mm²
Cross-section with insertion bridge, flexible, with ferrule without plastic sleeve	95 mm² 120 mm²
Cross-section with insertion bridge, flexible, with ferrule with plastic sleeve	95 mm² 120 mm²
Nominal current	309 A
Maximum load current	309 A (with 150 mm ² conductor cross section)
Nominal voltage	1000 V
I level Connection cross sections directly pluggable	
Conductor cross section rigid	95 mm² 185 mm²
Conductor cross-section flexible (ferrule without plastic sleeve)	95 mm ² 150 mm ²

PHŒN



1054735

https://www.phoenixcontact.com/sg/products/1054735

Flexible conductor cross section (ferrule with plastic sleeve)

95 mm² ... 150 mm²

Dimensions

Dimensional drawing		
Width	75 mm	
Height	150 mm	
Depth	108.3 mm	
Drill hole spacing	126.4 mm	
Hole diameter	6.5 mm	
Pitch	31 mm	

Material specifications

Color	gray (RAL 7042)
Flammability rating according to UL 94	V0
Insulating material group	I
Insulating material	PA

Mechanical properties

Mechanical data		
Open side panel	No	
Technical data		
Drill hole spacing	126.4 mm	

Environmental and real-life conditions

Ambient temperature (operation)	-60 °C 110 °C (Operating temperature range incl. self-heating; for max. short-term operating temperature, see RTI Elec.)
Ambient temperature (storage/transport)	-25 °C 60 °C (for a short time, not exceeding 24 h, -60 °C to +70 °C)
Ambient temperature (assembly)	-5 °C 70 °C
Ambient temperature (actuation)	-5 °C 70 °C
Permissible humidity (operation)	20 % 90 %
Permissible humidity (storage/transport)	30 % 70 %
andards and regulations	
Connection in acc. with standard	IEC 60947-7-1

Mounting

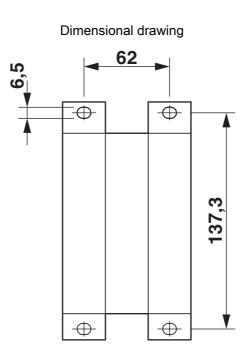
direct screw connection



1054735

https://www.phoenixcontact.com/sg/products/1054735

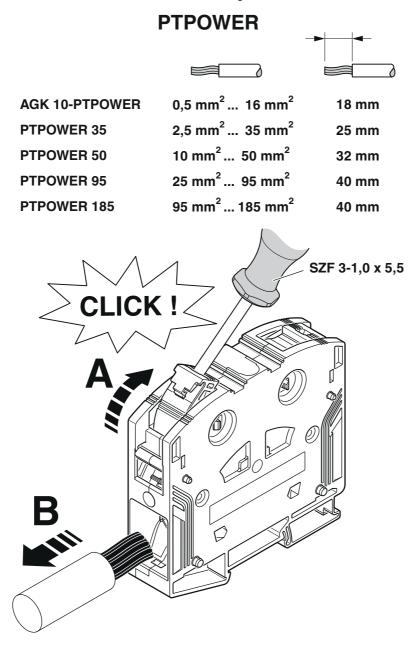
Drawings





1054735 https://www.phoenixcontact.com/sg/products/1054735

Schematic diagram






1054735

https://www.phoenixcontact.com/sg/products/1054735

Circuit diagram





1054735

https://www.phoenixcontact.com/sg/products/1054735

Approvals

🎨 To download certificates, visit the product detail page: https://www.phoenixcontact.com/sg/products/1054735

Approval ID: E60425				
	Nominal voltage U _N	Nominal current I _N	Cross section AWG	Cross section mm ²
Use group F				
	1000 V	290 A	3/0 - 350	-
Use group E				
	1000 V	290 A	3/0 - 350	-

EAC Approval ID: RU C-DE.BL08.B.00644

DNV Approval ID: TAE00000Z9

EAC Approval ID: EACKZ 08593

1054735

https://www.phoenixcontact.com/sg/products/1054735



Classifications

ECLASS

	ECLASS-11.0	27141120		
	ECLASS-13.0	27250101		
E٦	ETIM			
	ETIM 9.0	EC000897		
UNSPSC				
	UNSPSC 21.0	39121400		

1054735

https://www.phoenixcontact.com/sg/products/1054735

Environmental product compliance

EU RoHS

Fulfills EU RoHS substance requirements	Yes, No exemptions
China RoHS	
Environment friendly use period (EFUP)	EFUP-E
	No hazardous substances above the limits
EU REACH SVHC	
REACH candidate substance (CAS No.)	No substance above 0.1 wt%

Phoenix Contact 2025 © - all rights reserved https://www.phoenixcontact.com

PHOENIX CONTACT SEA Pte. Ltd. 105 Eunos Avenue 3, #04-00 Singapore 409836 +65 6228 4900 marketing@phoenixcontact.com.sg