

3260056

https://www.phoenixcontact.com/sg/products/3260056

Please be informed that the data shown in this PDF document is generated from our online catalog. Please find the complete data in the user documentation. Our general terms of use for downloads are valid.



High-current terminal block, Blocked, nom. voltage: 1000 V, nominal current: 150 A, number of connections: 10, number of positions: 5, connection method: PowerTurn connection, 1 level, cross section: 10 mm² - 70 mm², mounting type: NS 35/15, color: gray/blue/black-yellow

Your advantages

- · Quick and easy connection is now also possible for large conductors with the high-current terminal block
- · In addition to using the existing test pick-off, pick-off terminal blocks can be connected, each of which can also accommodate two test cables
- · The compact design enables wiring in a confined space
- The Push-in connection terminal blocks are characterized by the system features of the CLIPLINE complete system and by easy and tool-free wiring of conductors with ferrules or solid conductors

Commercial data

Item number	3260056
Packing unit	2 pc
Minimum order quantity	2 pc
Sales key	****
Product key	BE2211
Catalog page	Page 137 (C-1-2019)
GTIN	4046356998703
Weight per piece (including packing)	800 g
Weight per piece (excluding packing)	768.5 g
Customs tariff number	85369010
Country of origin	PL



3260056

https://www.phoenixcontact.com/sg/products/3260056

Technical data

Product properties

Product type	High current terminal block
Number of positions	5
Number of connections	10
Number of rows	1
Potentials	1
Insulation characteristics	
Overvoltage category	III
Degree of pollution	3

Electrical properties

Rated surge voltage	8 kV
Maximum power dissipation for nominal condition	4.73 W

Connection data

Number of connections per level	10
Nominal cross section	50 mm²
Rated cross section AWG	2/0

1 level

Stripping length	30 mm 32 mm
Internal cylindrical gage	A10
Connection in acc. with standard	IEC 60947-7-1
Conductor cross section rigid	10 mm² 70 mm²
Cross section AWG	6 2/0 (converted acc. to IEC)
Conductor cross section flexible	10 mm² 70 mm²
Conductor cross section, flexible [AWG]	6 2/0 (converted acc. to IEC)
Conductor cross-section flexible (ferrule without plastic sleeve)	10 mm² 50 mm²
Flexible conductor cross section (ferrule with plastic sleeve)	10 mm² 50 mm²
Cross-section with insertion bridge, rigid	10 mm² 50 mm²
Cross-section with insertion bridge, flexible	10 mm² 50 mm²
Cross-section with insertion bridge, flexible, with ferrule without plastic sleeve	10 mm² 50 mm²
Cross-section with insertion bridge, flexible, with ferrule with plastic sleeve	10 mm² 50 mm²
Nominal current	150 A
Maximum load current	150 A (with 50 mm² conductor cross section)
Nominal voltage	1000 V

1 level Connection cross sections directly pluggable

Conductor cross section rigid	10 mm² 70 mm²
Conductor cross section, rigid [AWG]	8 2/0 (converted acc. to IEC)



3260056

Color

https://www.phoenixcontact.com/sg/products/3260056

Conductor cross-section flexible (ferrule without plastic sleeve)	10 mm² 50 mm²
Flexible conductor cross section (ferrule with plastic sleeve)	10 mm² 50 mm²
ata	
ted data (ATEX/IECEx)	5.4.0.00 5. 1.40.01
Identification	ⓑ II 2 GD Ex eb IIC Gb
Operating temperature range	-60 °C 110 °C
Ex-certified accessories	1206612 SZF 3-1,0X5,5
	1201662 E/AL-NS 35
List of bridges	/ EB 2-20/PT / 3260067
	/ EB 3-20/PT / 3260068
Bridge data	131 A (50 mm²)
Ex temperature increase	40 K (147 A / 50 mm²)
Rated voltage	1100 V
at bridging with insertion bridge	1100 V
Rated insulation voltage	1000 V
output	(Permanent)
level General	
Rated current	134 A
Maximum load current	134 A
Contact resistance	0.16 mΩ
connection data General	
Ferrule length	30 mm 32 mm
Stripping length	30 mm
Nominal cross section	50 mm²
Rated cross section AWG	1/0
Connection capacity rigid	10 mm² 70 mm²
Connection capacity AWG	8 2/0
Conductor cross section flexible, with ferrule without plastic sleeve min.	16 mm²
Conductor cross section flexible, with ferrule without plastic sleeve max.	50 mm²
ensions	
Width	100 mm
Height	101 mm
Depth on NS 35/15	105 mm

multicolored gray (RAL 7042) blue (RAL 5015) black (RAL 9005)



3260056

https://www.phoenixcontact.com/sg/products/3260056

	yellow (RAL 1018)
Flammability rating according to UL 94	V0
Insulating material group	I
Insulating material	PA
Static insulating material application in cold	-60 °C
Temperature index of insulation material (DIN EN 60216-1 (VDE 0304-21))	125 °C
Relative insulation material temperature index (Elec., UL 746 B)	130 °C
Fire protection for rail vehicles (DIN EN 45545-2) R22	HL 1 - HL 3
Fire protection for rail vehicles (DIN EN 45545-2) R23	HL 1 - HL 3
Fire protection for rail vehicles (DIN EN 45545-2) R24	HL 1 - HL 3
Fire protection for rail vehicles (DIN EN 45545-2) R26	HL 1 - HL 3
Calorimetric heat release NFPA 130 (ASTM E 1354)	27,5 MJ/kg
Surface flammability NFPA 130 (ASTM E 162)	passed
Specific optical density of smoke NFPA 130 (ASTM E 662)	passed
Smoke gas toxicity NFPA 130 (SMP 800C)	passed

Mechanical properties

Mec	hanical	l data

Open side panel	No

Environmental and real-life conditions

Ambient conditions

Ambient temperature (operation)	-60 °C 110 °C (Operating temperature range incl. self-heating; for max. short-term operating temperature, see RTI Elec.)
Ambient temperature (storage/transport)	-25 °C 60 °C (for a short time, not exceeding 24 h, -60 °C to +70 °C)
Ambient temperature (assembly)	-5 °C 70 °C
Ambient temperature (actuation)	-5 °C 70 °C
Permissible humidity (operation)	20 % 90 %
Permissible humidity (storage/transport)	30 % 70 %

Standards and regulations

Connection in acc. with standard	IEC 60947-7-1

Mounting

Mounting type	NS 35/15

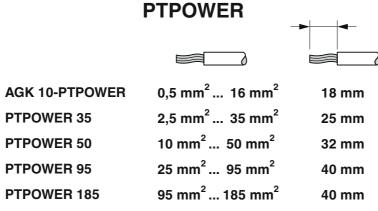


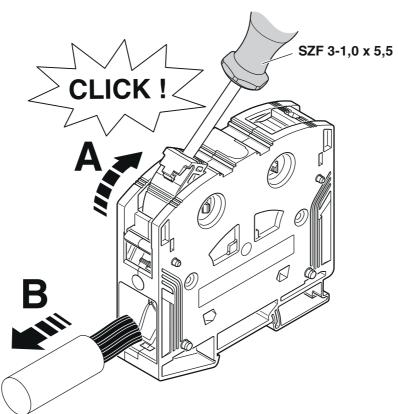
3260056

https://www.phoenixcontact.com/sg/products/3260056

Drawings

Schematic diagram








3260056

https://www.phoenixcontact.com/sg/products/3260056







3260056

https://www.phoenixcontact.com/sg/products/3260056

Approvals

To download certificates, visit the product detail page: https://www.phoenixcontact.com/sg/products/3260056

CSA Approval ID: 13631				
	Nominal voltage U_N	Nominal current I _N	Cross section AWG	Cross section mm ²
Use group B				
	600 V	140 A	8 - 1/0	-
Use group C				
	1000 V	140 A	8 - 1/0	-

.71	cUL Recognized Approval ID: E60425				
		Nominal voltage U _N	Nominal current I _N	Cross section AWG	Cross section mm ²
Use gr	oup C				
		1000 V	140 A	8 - 1/0	-

7/	UL Recognized Approval ID: E60425				
		Nominal voltage U _N	Nominal current I _N	Cross section AWG	Cross section mm ²
Use gro	oup E				
		1000 V	140 A	8 - 1/0	-

DNV Approval ID: TAE00000Z9		

ERC	EAC
LIIL	Approval ID: EACKZ 08593

€ x	UKCA-EX Approval ID: CML 22UKEX1227U

IECEx Approval ID: IECExSEV14.0013U				
	Nominal voltage U _N	Nominal current I _N	Cross section AWG	Cross section mm ²
Only rigid conductors	1100 V	134 A	-	10 - 70
multi-stranded with ferrule	1100 V	134 A	-	16 - 50



3260056

https://www.phoenixcontact.com/sg/products/3260056

ATEX Approval ID: SEV14ATEX0156U				
	Nominal voltage U_N	Nominal current I _N	Cross section AWG	Cross section mm ²
Only rigid conductors	1100 V	134 A	-	10 - 70
multi-stranded with ferrule	1100 V	134 A	-	16 - 50

cULus Recognized



3260056

https://www.phoenixcontact.com/sg/products/3260056

Classifications

ECLASS

	ECLASS-11.0	27141120			
	ECLASS-13.0	27250101			
FI	ETIM				
	IIVI				
	ETIM 9.0	EC000897			
U	NSPSC				
	UNSPSC 21.0	39121400			



3260056

https://www.phoenixcontact.com/sg/products/3260056

Environmental product compliance

EU RoHS

Fulfills EU RoHS substance requirements	Yes, No exemptions
China RoHS	
Environment friendly use period (EFUP)	EFUP-E
	No hazardous substances above the limits
EU REACH SVHC	
REACH candidate substance (CAS No.)	No substance above 0.1 wt%

Phoenix Contact 2025 @ - all rights reserved https://www.phoenixcontact.com

PHOENIX CONTACT SEA Pte. Ltd. 105 Eunos Avenue 3, #04-00 Singapore 409836 +65 6228 4900 marketing@phoenixcontact.com.sg